

EUROPA DESIGNER STONE



CASTELLO



LAZIO



MIRANDA



PESCARA



RUSTICO

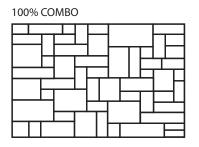


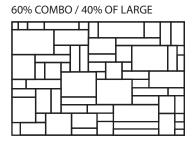
TERRA

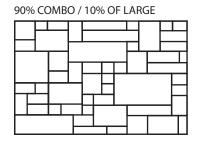
A BOLD, NEW LOOK. THE DISTINCTIVE MANUFACTURED STONE FACE ADDS AN ARCHITECTURAL ELEGANCE TO ANY PROJECT, WHILE PROVIDING THE ADVANTAGES OF UNIT MASONRY IN A MODULAR SCALE. IDEAL FOR USE AS EITHER THE MAIN WALL FIELD OR MIXED WITH ANY NUMBER OF OUR COMPLEMENTARY PRODUCTS.

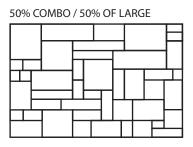
ALL STONE PRODUCTS PRODUCED IN ACCORDANCE TO CSA STANDARDS
EUROPA STONE COMPLEMENTS A VARIETY OF BRICK SIZES
LEED COMPLIANCE

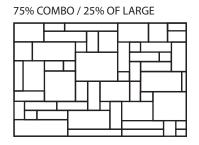
COMBINATIONS





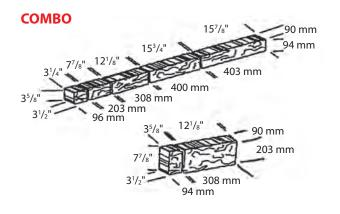




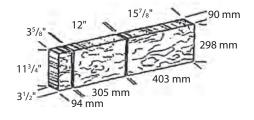


NOTE: COVERAGE PER CUBE 80 SQUARE FEET (7.43 SQUARE METERS)

SIZES



LARGE





OUR OFFICE LOCATIONS

GORMLEY - HEAD OFFICE

5 CARDICO DRIVE GORMLEY, ON LOH 1G0

OFFICE: 416.213.7444

ORDER DESK: 416.213.7447

TOLL FREE: 1.877.792.5625

FAX: 416.213.7441

LONDON

1298 CLARKE ROAD LONDON, ON N5V 3B5

OFFICE: 519.455.4741

ORDER DESK: 1.800.265.1592

TOLL FREE: 1.877.792.5625

FAX: 519.453.0732